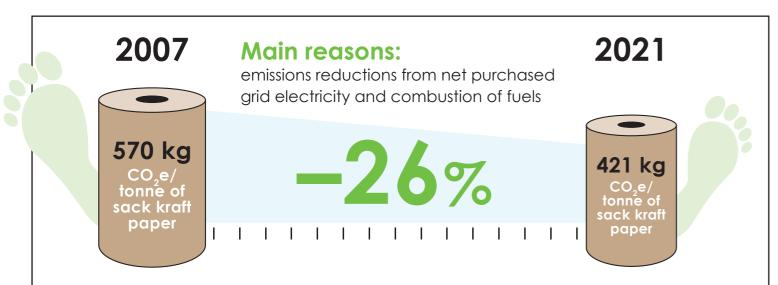
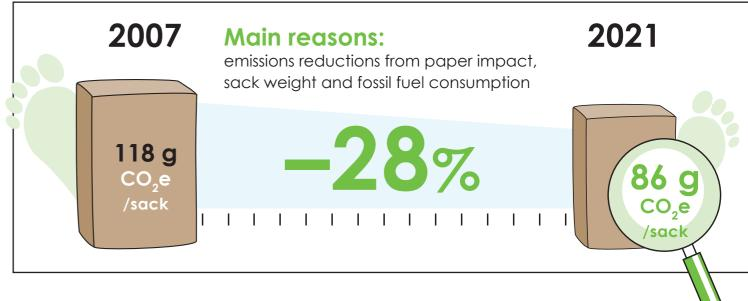

## Paper sacks: continuous improvement of carbon impact

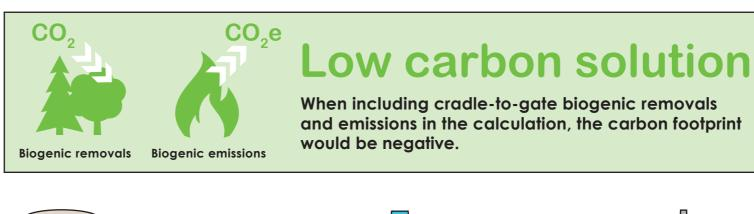
## CO<sub>2</sub> footprint of the European paper sack in 2021

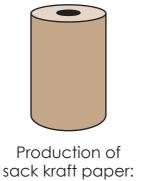





## Sack kraft paper production







52 g CO<sub>2</sub>e






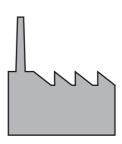
electricity:

7 g CO<sub>o</sub>e

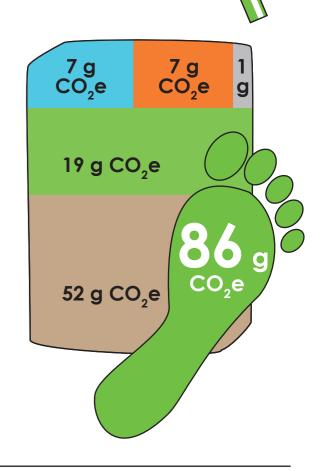




Transport to converting operation: 7 g CO<sub>2</sub>e



Production of paper sack: 1 g CO<sub>2</sub>e







The results presented are based on a study conducted by the Swedish research institute RISE.

